


# **OptoTEC<sup>™</sup> Series ET20,30,F2A,0610** Thermoelectric Module

### Innovative **Technology** for a **Connected** World



The OptoTEC<sup>™</sup> Series is a miniature thermoelectric module (TEM). This product series is primarily used in applications to stabilize the temperature of sensitive optical components in telecom and photonics industries.

This product line is available in multiple configurations and surface finishing options. Assembled with Bismuth Telluride semiconductor material and thermally conductive Aluminum Oxide ceramics, the OptoTEC<sup>™</sup> Series is designed for lower current and lower heat-pumping applications. Custom designs are available to accommodate metallization, pretinning, ceramic patterns, and solder posts, however MOQ applies.

### FEATURES **Rohs**

- Miniature geometric sizes
- Precise temperature control
- Reliable solid state operation
- No sound or vibration
- DC operation
- RoHS compliant

### **APPLICATIONS**

- Laser diodes
- CCD cameras
  - Infrared (IR) sensors
  - Pump lasers
  - Crystal oscillators
  - Optical transceivers

PERFORMANCE SPECIFICATIONS					
Hot side temperature (°C)	25	50			
Qmax (watts)	4.1	4.5			
Delta Tmax (°C)	67	77			
Imax (amps)	2.0	2.0			
Vmax (volts)	3.4	3.9			
Module resistance (ohms)	1.57	1.77			

SUFFIX	THICKNESS (PRIOR TO TINNING)	FLATNESS & PARALLELISM	HOT FACE	COLD FACE	LEAD LENGTH
11	0.071" +/- 0.002"	0.002" / 0.002"	Lapped	Lapped	2.0″
ТВ	0.071" +/- 0.0005"	0.0005" / 0.0005"	Lapped	Lapped	2.0"
00	0.081" +/- 0.005"	NA / NA	Metallized	Metallized	2.0"
22	0.081" +/- 0.005"	NA / NA	Pre-tinned	Pre-tinned	2.0"
GG	0.081" +/- 0.005"	NA / NA	Au Plated	Au Plated	2.0"

### **SEALING OPTION**

SUFFIX	SEALANT	COLOR	TEMP RANGE	DESCRIPTION
RT	RTV	White	-60 to 204 °C	Non-corrosive, silicone adhesive sealant
EP	Ероху	Black	-55 to 150 °C	Low density syntactic foam epoxy encapsulant

### global solutions: local support ...

Americas: +1 888.246.9050 Europe: +46.31.704.67.57 Asia: +86.755.2714.1166

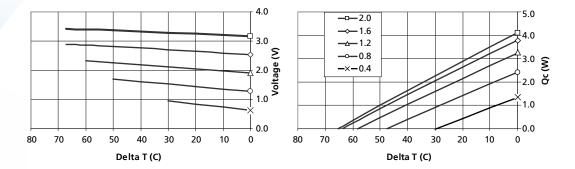
clv.customerpos@lairdtech.com www.lairdtech.com



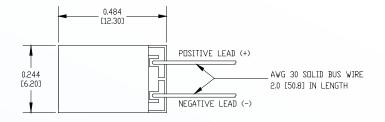
## **OptoTEC<sup>™</sup> Series ET20,30,F2A,0610** Thermoelectric Module

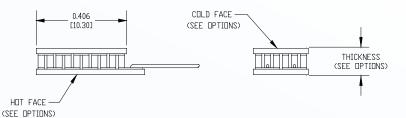
Innovative **Technology** for a **Connected** World

### **PERFORMANCE CURVES**



### **MECHANICAL DRAWING**





Ceramic Material 96% Alumina Ceramics Solder Construction: 232°C SnSb

#### **OPERATING TIPS**

- Max operating temperature: 80°C
- Do not exceed Imax or Vmax when operating module
- Reference assembly guidelines for recommended installation
- Solder tinning also available on metallized ceramics

#### THR-DS-ET20,30,F2A,0610,11,W2.25 0809

Any information furnished by Laird Technologies, Inc. and its agents is believed to be accurate and reliable. All specifications are subject to change without notice. Responsibility for the use and application of Laird Technologies materials rests with the end user, since Laird Technologies materials rests with the end user, since Laird Technologies and its agents cannot be aware of all potential uses. Laird Technologies materials eso to the fitness, merchantability or suitability of any Laird Technologies materials eso to the fitness, merchantability or suitability and to the liable for incidental or consequential damages of any kind. The one specific or general uses. Laird Technologies, the laird Technologies, the